



DIgSILENT **StationWare 2016**

DIgSILENT | StationWare 2016

The Innovative Data Warehouse Solution



DIgSILENT StationWare is a centralised asset management system for primary and secondary equipment. The large number of individual settings for numerical relays nowadays requires careful management in order to function reliably. Networks consisting of devices from various manufacturers can be burdensome to an IT department; each manufacturer requires an installation of their own software. StationWare is a user-friendly, multi-user web application that requires no client-side installation. All settings are stored in a manufacturer-independent format, traceability of settings changes is provided, document management functionality is included, and settings data is exchanged with manufacturer-specific relay settings software and PowerFactory. In order to cater for business processes related to electrical equipment and protection settings, StationWare allows the definition of company-specific workflows.

	2016									Navigator W Help C	Change password 🔯 L
ly StationWare Hierarc	hy Reports	Scripts	History Library	Administrati	in						Search object by ID
Location 0 > 📳 Regions	Australia > 🗑	Area: Victoria	> 👰 Sub area: Melbo	rne > 🐴 5	ubstation: D	P Station > 🗿 F	Feeder Bay: Bay	r 1 > 3 Relay:	SEL351 > 🎆 Setting	st Imported on 8/3/2015 11:08:1	5 AM
	0/2/204	F 44-00-41								Actions	
ettings [Imported on 8/3/2015 11:08:15 AM]											
lane Imported on \$/1/2015 11:08:15 AM									Change status Compare to another Change status Compare settings gr		Report] Audit Trail Report] Lifecycle Chane
escription	my	orted on a/J/2	212 THANKIS ACT					Copy		Export	[Report] Compare Setting
oreign Key								Copy : Delete	ettings group values	Import [Report] Settings changes	[Report] Settings Views. [Report] Simple Settings.
woer										further distriction consistent.	featured temperature for
levice Type	(F)	351 generic									
evice Usage											
rmvare											
tatus	Plan	nning									
reated	8/3/	2015 11:08:37	AM [Engineer]								
st Change 8/3/2015 11:08:37 AM [Engineer]		M [Engineer]									
2 2 3 3 3	6 L1 L2	и и	L5 L6 P1 P2	P3 P4	G R	T Settings d	locuments	Additional docume		- 1	
Attribute			Description			Value			Range	Unit	Assign
Not Categorized											
RID		Relay Identifi	er	15894	63						7
RID TID		Relay Identifi Terminal Iden			63 AN-FT LEWI	s c Bu					7
		Terminal Iden				s C BU		1-6000			
TID		Terminal Iden	itifier	MADIO 400		S C BU		1-6000			
TID CTR		Terminal Iden Current Tran Neutral (IN) (itifier sformer Ratio	MADE: 400 to 400		s C Bu					7
TID CTR CTRN		Terminal Idea Current Tran Neutral (IN) 0 Phase (VA, VI Ratio	itifier sformer Ratio Current Transformer Rai	400 io 400 mer 1000		S C BU		1-10000			2 2
TID CTR CTRN PTR		Terminal Iden Current Tran Neutral (IN) 0 Phase (VA, VI Ratio Synch Voltag Ratio	ntifier sformer Ratio Current Transformer Rai B, VC) Potential Transfor (VS) Potential Transfor (VS) Potential Transfor	400 io 400 mer 1000		S C BU		1-10000			7 7 7
TID CTR CTRN FTR PTRS		Terminal Iden Current Tran Neutral (IN) (Phase (VA, VI Ratio Synch Voltag Ratio Phase PT Non (OFF,25.00-3	ntifier sformer Ratio Current Transformer Rai B, VC) Potential Transfor (VS) Potential Transfor (VS) Potential Transfor	MADE: 400 io 400 mer 1000 ner 1		S C BU		1-10000 1.00-10000.00 1.00-10000.00		Ohns	2 2 2
TID CTR CTRN FTR PTRS VNOM		Terminal Ider Current Tran Neutral (IN) 0 Phase (VA, VI Ratio Synch Voltag Ratio Phase PT Non (OFF, 25, 00-3) Positive-Seq.	titifier sformer Ratio Current Transformer Rat 8, VC) Potential Transfor in (VS) Potential Transfor	MADE: 400 io 400 mer 1000 ner 1		S C BU		1-10000 1.00-10000.00 1.00-10000.00 25.00-300.00(Ohns Ongeres	2 2 2 2
TID CTR CTR CTRN PTR PTRS VNOM ZIMAG		Terminal Ider Current Tran Neutral (IN) (Phase (VA, VI Ratio Synch Voltag Ratio Phase PT Non (OFF, 25, 00-) Positive-Seq. Positive-Seq.	titifier sformer Ratio Current Transformer Rati B, VC) Potential Transfor e (VS) Potential Transfor inial Votz. (L-N) 00V,SeC) Line Impedance Magnito	MADIO 400 400 100 400 100 100 100 100 100 100		S C BU		1-10000 1.00-10000.00 1.00-10000.00 25.00-300.00yl			2 2 2 2 2 2 2 2 2 2 2 2 2 2 2 2 2 2 2
TID CTR CTR CTRN PTR PTR PTRS VNOM Z1MAG Z1MAG		Terminal ider Current Tran Neutral (IN) (Phase (VA, VI Ratio Synch Voltag Ratio Phase PT Non (OFF, 25, 00-3 Positive-Seq. Zero-Sequence	ntifier sformer Ratio Durrent Transformer Rat B, VC) Potential Transfor e (VS) Potential Transfor inial Volt. (L-N) OVV.3e() Line Impedance Magnit Line Impedance Angle	MADIO 400 400 100 400 100 100 100 100 100 100		S C BU		1-10000 1.00-10000.00 1.00-10000.00 25.00-300.00) 0.10-510.00 5.00-90.00		Degrees	2 2 2 2 2 2 2 2 2 2 2 2 2 2 2 2 2 2 2
TID CTR CTRN FTR FTRS VNOR 21MAG 21MAG 20MAG		Terminal ider Current Tran Neutral (IN) (Phase (VA, VI Ratio Synch Voltag Ratio Phase PT Non (OFF, 25, 00-3 Positive-Seq. Zero-Sequence	stiffer sformer Ratio Durrent Transformer Ratio Durrent Transformer Ratio B, VCI Potentist Transformer (vS) Potentist Transformer (vS) Potentist Transformer (LHN) DOV, sec) Line Impedance Magnit Line Impedance Magnit Line Impedance Magnit	MADIO 400 10 400 10 400 10 1000 10 1000 10 10 1000 10 10 1000 10 10 1000 10 10 1000 10 10 1000 10 10 1000 10 10 1000 10 10 1000 10 10 1000 10 10 1000 10 10 1000 10 10 1000 10 10 1000 10 10 10 1000 10 10 10 1000 10 10 10 1000 10 10 10 1000 10 10 10 1000 10 10 10 1000 10 10 10 1000 10 10 10 1000 10 10 10 1000 10 10 10 10 10 1000 10 10 10 10 10 1000 10 10 10 10 10 10 10 10 10 10 10 10 10 1		S C BU		1.00-10000.00 1.00-10000.00 1.00-10000.00 25.00-300.00; 0.10-510.00 0.10-510.00		Degrees Ohns	2 2 2 2 2 2 2 2 2 2 2 2 2 2 2 2 2 2 2
71D CTR CTR TTR FTR FTR VNOIR 21MAG 22MAG 22MAG 22MAG		Terminal Ider Current Tran Neutral (INI) I Phase (VA, VI Ratio Synch Voltag Ratio Synch Voltag Ratio Phase FT Non (OFF, 25, 00-3 Positive-Seq. Zero-Sequence	offiner Sation Courtest Transformer Ratio Courtest Transformer Ratio Courtest Transformer Ration (v.) Potentisk Transformer (v.) Potentisk Transformer (v.) Potentisk Transforminat Volt. (L-N) COV, sect Line Impedance Magnito Line Impedance Magnito Line Impedance Angle to Line Impedance Angle	MADIO 400 400 400 mer 1000 ter 1 64 406 0.2 79.67 tude 0.74 81.5		S C Bu		1-10000 1.00-10000.00 1.00-10000.00 25.00-300.00; 0.10-510.00 5.00-90.00 5.00-90.00	DFF-9999999	Degrees Ohns	7 7 7 7 7 7
TID CTR CTR CTRN FTR FTR FTR 21MAG 21MAG 21MAG 20MAG 20MAG 20MAG		Terminal Idee Current Tran Neutral (10%) of Phase (VA. VI Phase (VA. VI Phase FT Non (OFF, 25.00-) Positive-Sec. Zero-Sequence Line Length Phase Biemen	citifier sformer Ratio Lurrent Transformer Ratio D, VCI Potential Transformer (VS) Line Impedance Magnit Line Impedance Angle te Line Impedance Angle the Impedanc	MADIO 400 400 400 mer 1000 64 64 400 79.67 tude 0.74 81.5 0.68		S C Bu		1-10000 1.00-10000.00 1.00-10000.00 25.00-300.00; 0.10-510.00 5.00-90.00 0.10-510.00 5.00-90.00 0.10-999.0	207-999999	Degrees Ohns	

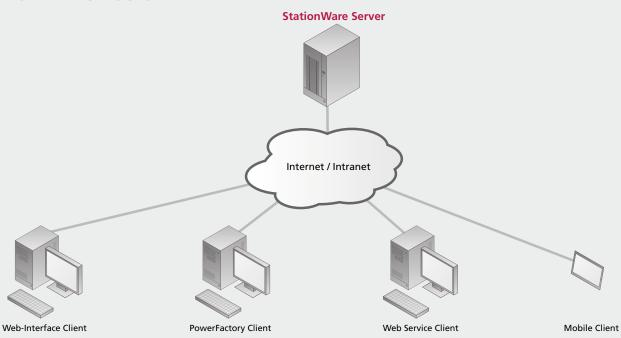
8 A

ASSET MANAGEMENT

In StationWare, assets can be managed in a completely user-definable hierarchy consisting of location and devices. Custom attributes can be defined for any asset depending on company requirements. Assets can be identified by a unique key to link StationWare to other asset management

systems. Access rights can be granted on the asset hierarchy according to a user's field of responsibility. The StationWare topology for primary and signal connections provides the possibility to connect electrical devices to form a network.

STATIONWARE STRUCTURE




DIgSILENT | **StationWare 2016**Applications



PROTECTION SETTINGS MANAGEMENT

StationWare stores and records all settings associated with protection devices. A vast selection of device models is supported. User-defined device models can be created and imported with ease. Device models include multiple settings groups, range checks, descriptions, and units of measurement. The presentation of settings values faithfully reflects the original software.

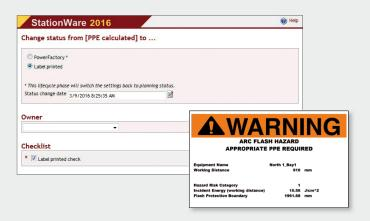
Workflows handling protection settings are company-specific and the definition of this workflow is completely configurable. Email notifications can be triggered on workflow events. All changes regarding settings, devices, and locations are stored in an audit trail. Storing the data in a tamper-proof manner is essential for traceability and accountability.



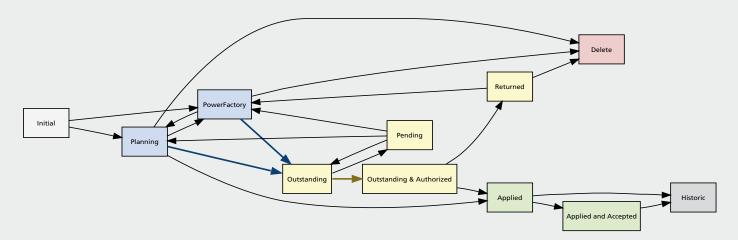


BUSINESS PROCESSES

Business processes can be defined in StationWare. These processes can contain several individual tasks to create a detailed workflow representation. Every process type can be equipped with a fully-configurable workflow lifecycle. Processes and tasks can be connected to devices and settings to indicate correlation. Examples of processes include maintenance, commissioning, cyclic protection tests, and arc-flash label creation. The latter process can be carried out in StationWare using specific arc-flash process lifecycles, reports, and scripts. Calculated arc-flash label parameters can be imported into StationWare from PowerFactory. Business process management contains the same features as settings management including email notifications and audit trail support.



EXAMPLE RELAY SETTINGS LIFECYCLE



DIgSILENT | StationWare 2016

Data Interfaces and Data Management

SETTINGS CONVERTERS

In StationWare, settings files can be viewed and managed independently of their manufacturer software. Converters provide the ability to import and export settings files directly to and from StationWare for further processing. In general, settings converters support manufacturer-specific file formats; this means that one converter can be used for various different device types and firmware configurations. The ever-growing selection of converters contains 30+ import and 15+ export converters. DIgSILENT accepts requests for the development of not yet supported file formats. Expert users also have the possibility to develop their own, custom converters.

WEB SERVICE/POWERFACTORY INTERFACE

Web services provide a remote interface to StationWare. Service methods can be invoked from a local computer or over the network to provide functionality for automated processes. This allows StationWare to integrate seamlessly into already-existing IT systems. One example of the Station-Ware web service integration with another application is the PowerFactory link. This connection allows the exchange of calculation-relevant settings values between StationWare and PowerFactory.

DOCUMENT MANAGEMENT SYSTEM

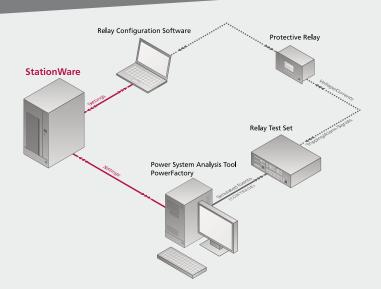
Web services provide a remote interface to StationWare. Service methods can be invoked from a local computer or over the network to provide functionality for automated processes. This allows StationWare to integrate seamlessly into already-existing IT systems. One example of the Station-Ware web service integration with another application is the PowerFactory link. This connection allows the exchange of calculation-relevant settings values between StationWare and PowerFactory.

DOCUMENT LIBRARY

Documents and software packages can be stored in a central area: the document library. Examples of files stored in the library include manuals, brochures, software packages, firmware packages, inspection templates. All file formats are supported. A full-text search is available for documents contained in the library. The folder structure is customisable, and access rights can be defined for each individual library folder.

AUDIT TRAIL

The audit trail provides StationWare with a safe and tamper-proof way of logging events. Detailed audit trail reports can provide users with data regarding modifications to settings, devices, and locations. This is essential for traceability and accountability.

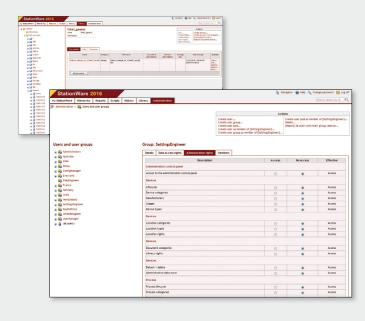


AUTHORIZATION/AUTHENTICATION

StationWare authorization is based on roles. Authorizations can be granted on an object hierarchy level, individual lifecycle phases/transitions, and administrative functionality. This gives administrators the ability to precisely, yet easily, control the access rights of individual users. StationWare can define user accounts with a specific username/password combination. Alternatively StationWare can be configured to use Windows domain users (LDAP) for authentication.

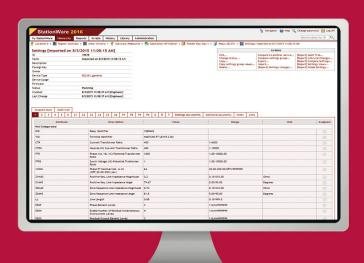
REPORTS AND SCRIPTS

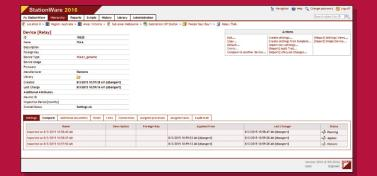
Reports are a tool to analyse, accumulate and present StationWare data in a clear manner. Scripts provide administrative users with the ability to automate common processes in StationWare. StationWare is shipped with an extensive set of quickly accessible built-in reports. Users also have the option to develop custom scripts and reports using the Python programming language via well-documented interfaces.

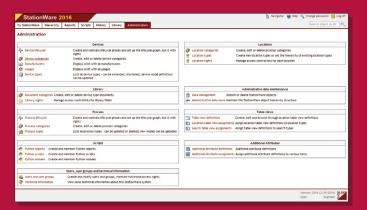


DIgSILENT | StationWare Highlights

StationWare uses state-of-the-art technology to provide users and administrators with a powerful multi-purpose tool. StationWare manages protection for all fields of application: generation, transmission, distribution, and industrial systems. Web services provide an easy way to extend StationWare and integrate it into the already existing IT ecosystem. No client-side installation is required, meaning predictable maintenance costs.







SOME HIGHLIGHTS:

Multi-user web application

No client-side installation is required

Converters for 30+ manufacturer-specific file formats

Central storage for power system equipment data

Web services for seamless IT ecosystem integration

User-defined workflows for settings and process management

User-definable Python scripts and reports

Document library for effective file storage and management

Data validation on settings values

Precise access rights management

Support of Oracle and MS SQL Server databases

Historic view mode to review data for a specific point in time

DIgSILENT | StationWare 2016

Feature Overview

ASSET MANAGEMENT

- Asset Management for primary and secondary equipment
- User-definable location management
- User-definable asset types and asset attributes
- Topology model for primary and signal connections

PROTECTION SETTINGS MANAGEMENT

- Management of protection settings
- Management of protection devices and their attributes
- Comprehensive protection device model library
- Models including range checks and multiple settings groups
- Management of manufacturer-specific settings files
- Management and definition of settings templates

PROTECTION SETTINGS AND PROCESS LIFECYCLE

- Customer-specific phases and transitions
- Interactive lifecycle graph
- Access rights per phase and transition
- Audit trail
- Trace of historic settings records depending on lifecycle transitions
- Transition-triggered scripts and email notification
- User-definable checklists
- Multiple definable process lifecycles

REPORTING AND SCRIPTING

- Various localised IIII built-in reports available
- Python scripting language for user-definable reports and scripts
- User-definable layout formats: XML, HTML,
 PDF, EXCEL NEW
- Automated trigger for Python reports and scripts
- Access rights management for reports and scripts

AUDIT TRAIL

- Safe logging of StationWare events
- Read-only (tamper-proof)
- Detailed reports

BUSINESS PROCESSES

- Management of business processes for primary and secondary equipment
- User-definable process types
- Assignment of devices and settings
- Definition and management of process lifecycles with customer-specific lifecycle phases and transitions
- Audit trail

DOCUMENT LIBRARY

- Central storage area for documents and software
- User-definable folder structure
- Access rights on library folders
- Full-text search

DOCUMENT MANAGEMENT

- Document attachments for assets
- Links to web pages or StationWare assets
- Custom notes on assets

HISTORIC VIEW MODE

- Snapshot of the StationWare system at a previous point in time
- Trace of historic settings records

USER MANAGEMENT

- StationWare specific user accounts
- Concurrent read-only guest account pools
- Individual user page
- · Assigned settings
- Assigned tasks
- Windows authentication using local or domain accounts (LDAP)
- Access rights management for user groups
- · Location-dependent rights
- · Lifecycle-dependent rights
- · Library-dependent rights
- · Functional rights

DATA EXCHANGE FACILITIES

- Import/export of numerical protection settings files
- Import/export of task attributes
- Exchange of calculation-relevant parameters from/to PowerFactory
- Excel import/export capabilities
- Web service interface

MANUFACTURER-SPECIFIC INTERFACES

- Import Converters
- ABB: CAP540, WinECP, PCM600, MCUSetup NEW
- Areva: Micom S1: S&R103 IEC, S&R Modbus, S&R Courier
- · Basler: Bestcoms 851G/951
- · Eberle: WinREG, WinTM, Toolbox
- · GE: various Enervista software versions
- MII, MM2, MM300/MM200, SR3
- · Nari Electric: PCS-Explorer
- · Nulec: WSOS
- · Reinhausen: TAPCON 240/260
- · Reyrolle: Reydisp Evolution, Reyrolle 8/9 ₩3₩
- · Schneider Electric: SEPAM converter
- · SEL: AcSELerator 4, AcSELerator 5
- · Siemens: DIGSI
- · VAMP: VAMPSET
- · ZIV: ZivercomPlus
- Export Converters
- · ABB: CAP540
- · Eberle: WinREG, WinTM, Toolbox
- · GE: various Enervista software versions
- · Nulec: WSOS
- · SEL: AcSELerator, SEL-5010
- · Siemens: DIGSI
- · VAMP: VAMPSET
- · ZIV: ZivercomPlus

DIgSILENT | Products Support

SYSTEM REQUIREMENTS

Minimum

- CPU: 1.3 GHz (64-bit processor) or faster for multi-core
- Memory (RAM): 2 GB
- Operating System: Windows Server 2008
- Database: Microsoft SQL Server 2008 or Oracle 10g

Recommended

- CPU: 3.1 GHz (64-bit processor) or faster multi-core
- Memory (RAM): 16 GB
- Operating System: Windows Server 2012 R2
- Database: Microsoft SQL Server 2012 or Microsoft SQL Server 2014 or Oracle 11g

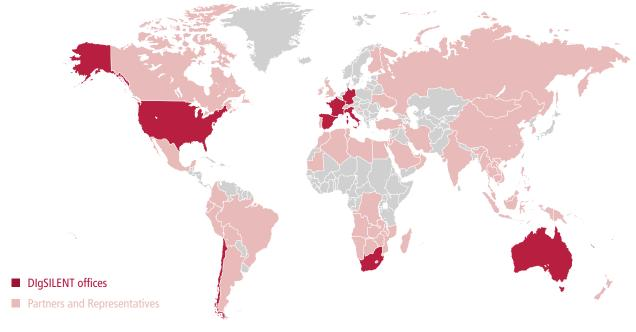
General System Requirements

- Microsoft Internet Information Services (IIS)
- Microsoft .NET Framework 4.5.2

SUPPORT

- Professional support via customer portal or hotline
- Continuous product maintenance and development
- Detailed manuals

DIGSILENT WORLDWIDE



SALES CONTACT

DIgSILENT GmbH Heinrich-Hertz-Straße 9 72810 Gomaringen Germany

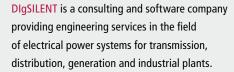
- +49 7072 9168-0 (Switchboard)
- +49 7072 9168-23 (Sales)
- +49 7072 9168-88 (Fax)

MAIL

mail@digsilent.de www.digsilent.de

DIgSILENT | Company Profile





DIgSILENT was founded in 1985 and is a fully independent, privately owned company located in Gomaringen/Tübingen, Germany. DIgSILENT continued expansion by establishing offices in Australia, South Africa, Italy, Chile, Spain, France and the USA, thereby facilitating improved service following the world-wide increase in usage of its software products and services. DIgSILENT has established a strong partner network in many countries such as Mexico, Malaysia, UK, Switzerland, Colombia, Brazil, Peru, China and India. DIgSILENT services and software installations have been conducted in more than 130 countries.

DIgSILENT PowerFactory

DIgSILENT develops the leading integrated power system analysis software PowerFactory, which covers the full range of functionality from standard features to highly sophisticated and advanced applications including wind power, distributed generation, real-time simulation and performance monitoring for system testing and supervision. For wind power applications, PowerFactory has become the power industry's de-facto standard tool, due to PowerFactory models and algorithms providing unrivalled accuracy and performance.

DigSILENT StationWare is a reliable central protection settings database and management system, based on the latest .NET technology. StationWare stores and records all settings in a central database, allows modelling of relevant workflow sequences, provides quick



access to relay manuals, interfaces with manufacturer-specific relay settings and integrates with PowerFactory software, allowing powerful and easy-to-use settings coordination studies.

PowerFactory Monitor is a flexible performance recording and monitoring system that copes easily and efficiently with the special requirements for system test implementation, system performance supervision and the determination and supervision of connection characteristics. Numerous monitoring systems installed at various grid locations can be integrated into a Wide-Area-Measurement-System (WAMS). PowerFactory Monitor can be fully integrated with PowerFactory software.

DIgSILENT Consulting

DIgSILENT GmbH is staffed with experts of various disciplines relevant for performing consulting services, research activities, user training, educational programs and software development. Highly specialised expertise is available in many fields of electrical engineering applicable to liberalised power markets and to the latest developments in power generation technologies such as wind power and distributed generation. DIgSILENT has provided expert consulting services to several prominent PV and wind grid integration studies.

